NDF85-38 / NDF100-38 Dual Fuel Burner 722kW – 2706kW



NDF85/100 Dual Fuel Burner features:

- Burner mounted control panel
- · Simple switch changeover between fuels
- 2-stage control (high/low) NDF35-100
- Designed and approved in accordance with the European Standard EN 676 and EN267
- NDFL Class 'D' oil 5.5 cSt @ 40°C
- NDFR Class 'G' oil 40 cSt @ 100°C
- Fully closing air damper
- Oil Heater Burner mounted pumping & heating unit included with burner to heat oil for atomisation for NDFR (Intermittent operation during standby to maintain oil temperature for immediate restart)
- NDFR burners require a pre-heated ring-main oil supply, minimum temperature @ 83°C for Class 'G' oil
- All kW ratings are nett CV
- · Suitable for high resistance boilers
- Industry standard components easily available
- Options Extras: Modulating control (Std on NDF100-41 and above)

Air inlet silencer (Std on NDF100-41 and above)

Acoustic cover (wheel-over)
Water level control panel (AOTC)
Free-standing pumping & heating unit







	NDFL – DISTILLATE FUEL HIGH/LOW Panel and Pump Unit mounted on Burner				
Burner Type	NDFL85-38	NDFL100-38			
Capacity	kW	722-2210	766-2706		
		85-38	100-38		
Fan Motor	V/ph/Hz	380/420 / 3 / 50	380/420 / 3 / 50		
	kW	5.5	7.5		
Run Current	A/each phase	11.5	14.4		
Cable size	mm ²	2.5	4.0		
Fuse	A (HRC)	20	25		
Pump Motor (separate on Modulation version only)	kW	0.75*	1.5*		
Control unit		LFL	LFL		
Flame monitoring		UV Cell	UV Cell		
Control Options		2 Stage / Modulating	2 Stage / Modulating		
Air damper motor		•	•		
Pressure gauge		•	•		
Noise	@ 1m dBA	92	92		
Gross weight	kg	300	300		
Packing dimensions	lxwxh(cm)				

Standard

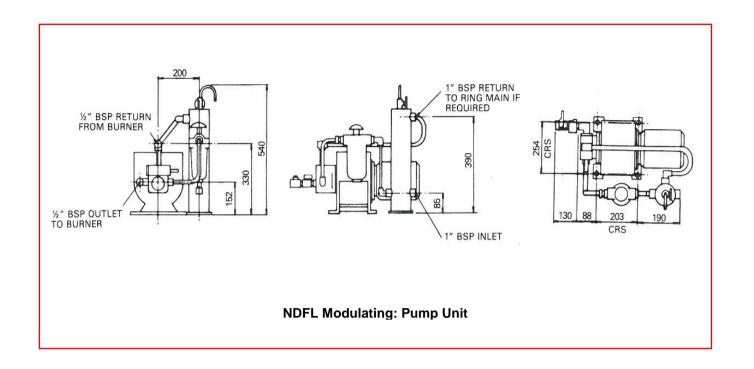
Other electrical supply options available on request.

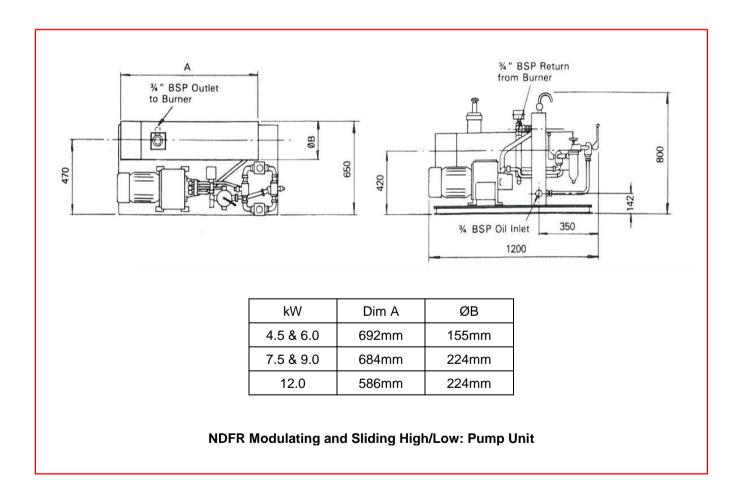
		NDFR – RESIDUAL FUEL SLIDING HIGH/L Separate Panel and Heating & Pumping U				
Burner Type		NDFR85-38	NDFR100-38			
Capacity	kW	722-2210	766-2706			
		85-38	100-38			
Fan Motor	V/3/Hz	380/420 / 3 / 50	380/420 / 3 / 50			
	kW	5.5	7.5			
Run Current	A/each phase	25.0	30.0			
Cable size	mm ²	6.0	10.0			
Fuse	A (HRC)	40	50			
Pump Motor (High/Low)	kW	1.1	1.1			
Pump Motor (Modulating)	kW	0.75*	0.75*			
Pre-Heater	kW	7.5	9.0			
Control unit		LFL	LFL			
Flame monitoring		UV Cell	UV Cell			
Control Options		2 Stage / Modulating	2 Stage / Modulating			
Air damper motor		•	•			
Pressure gauge		•	•			
Noise	@ 1m dBA	92	92			
Gross weight	kg	300	300			
Packing dimensions	l x w x h (cm)					

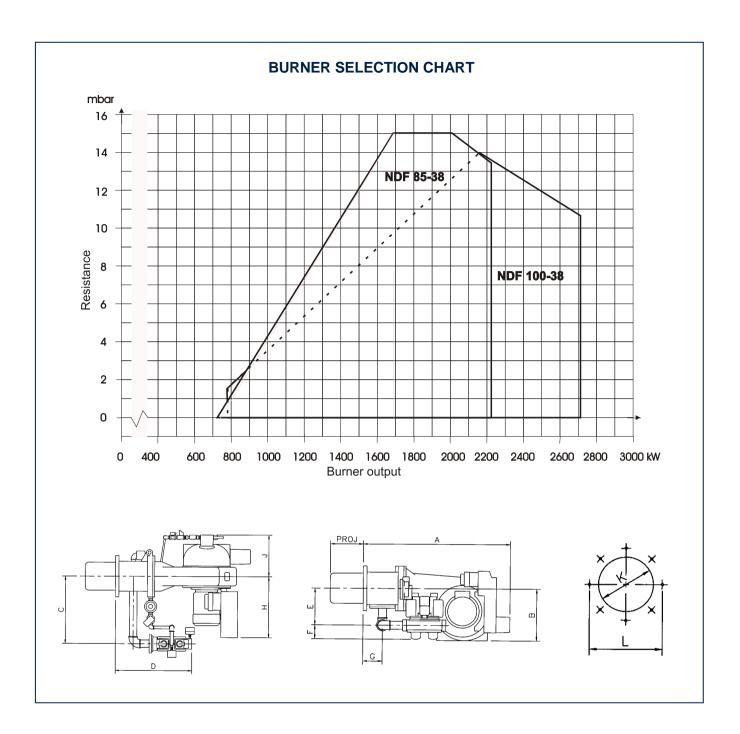
Standard

Other electrical supply options available on request.

All data calculated at 415 volts. Motors marked * are 4 pole. All others are 2 pole. Distillate fuel burners are monobloc. Residual fuel burners have separate pumping and heating units. Modulating burners have separate control panel. Motors 5.5kW and over are star delta start. 1 kW = 1.34 HP. Run currents are for oil firing when on gas, this will be reduced to burner motor only unless oil is circulated.







Burner	Α	В	С	D	Е	F	G	Н	J	K	L
NDF85-38	1081	475	920	7235	415	165	141	500	350	280	305
NDF100-38	1081	475	920	735	415	165	141	500	350	280	305

^{* +60}mm if LDU11 valve proving fitted

Enertech Limited, Ten Acres, Berry Hill Industrial Estate, Droitwich Spa, Worcestershire, WR9 9AQ

tel: +44 (0) 1905 794331 • **fax:**+44 (0) 1905 794017 **email:** info@nu-way.co.uk • **web:** www.nu-way.co.uk

